UTC UNISONIC TECHNOLOGIES CO., LTD

UH288F/R

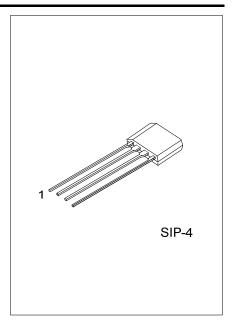
LINEAR INTEGRATED CIRCUIT

COMPLEMENTARY OUTPUT HALL EFFECT FAN DRIVER

DESCRIPTION

UTC UH288F(FG)/UH288R(RD) are integrated Hall sensors with output drivers, mainly designed for electronic commutation of brush-less DC Fan. This IC is using HV BCD process internally includes the regulator, protecting diode, Hall plate, amplifier, comparator, and a pair of complementary open-Drain outputs (DO, DOB).

To avoid coil burning, rotor-lock shutdown detection circuit shut down the output driver if the rotor is blocked and then the automatic recovery circuit will try to restart the motor. This function repeats while rotor is blocked. Until the blocking is removed, the motor recovers running normally.

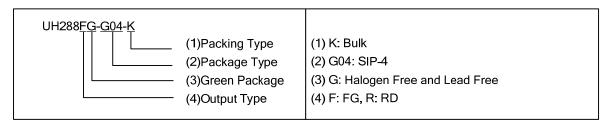


FEATURES

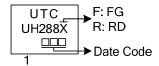
- * Wide operating voltage range: 4V~28V
- * Output sink current up to 0.3A
- * On-Chip High sensitivity Hall-effect Sensor
- * Thermal Shutdown Protection
- * Low Output Switching Current Noise
- * -40°C ~ 85°C Operating Temperature
- * Rotor-locked shutdown and automatically restart function
- * For 12V and 24V DC motor / FAN systems

ORDERING INFORMATION

Ordering Number	Package	Packing
UH288FG-G04-K	SIP-4	Bulk
UH288RG-G04-K	SIP-4	Bulk



MARKING

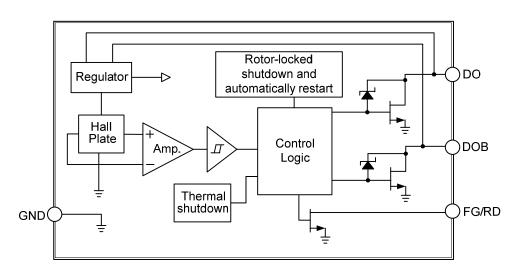


www.unisonic.com.tw 1 of 4

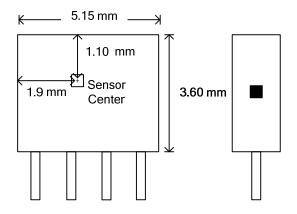
■ PIN DESCRIPTION

PIN NO.	PIN NAME	DESCRIPTION
1	FG/RD	Frequency Generator / Rotation Detection Output
2	DO	Output 1
3	DOB	Output 2
4	GND	Ground.

■ BLOCK DIAGRAM



SENSOR LOCATIONS



■ **ABSOLUTE MAXIMUM RATINGS** (T_A=25°C, unless otherwise specified)

PARAMETE	R	SYMBOL	RATINGS	UNIT
Fan Supply Voltage		V _{CC}	28	V
FG/RD Voltage		V_{FG}	28	V
FG/RD Sink Current		I _{FG}	20	mA
Magnetic Flux Density		В	Unlimited	Gauss
Output Current	Continuous		300	
	Hold	I _O	500	mA
	Peak (start up)		700	
Power Dissipation		P _D	550	mW
Ambient Temperature		T _A	-40 ~ +85	°C
Storage Temperature Range		T _{STG}	-65 ~ +150	°C

Note: Absolute maximum ratings are those values beyond which the device could be permanently damaged. Absolute maximum ratings are stress ratings only and functional device operation is not implied.

■ THERMAL DATA

PARAMETER	SYMBOL	RATINGS	UNIT
Junction to Ambient	θ_{JA}	227	°C/W
Junction to case	θ_{JC}	49	°C/W

■ ELECTRICAL CHARACTERISTICS (V_{DD}=12V, T_A=25°C, unless otherwise specified)

PARAMETER	SYMBOL	TEST CONDITIONS	MIN	TYP	MAX	UNIT
Supply Voltage	V_{DD}	Operating	4		28	V
Supply Current	I _{DD}	Operating		3.5	5	mA
Output Leakage Current	I _{OFF}	V _{OUT} =12V		< 0.1	10	μΑ
Output On Resistance	R _{DS(ON)}	I _{OUT} =200mA		2.3		Ω
Output Clamping Voltage	V_Z	DO, DOB		58		V
FG/RD OFF Leakage Current					1	μA
FG/RD ON Saturation Voltage VON		10mA			0.5	V
Locked Protection On	T_{Irp-on}			0.45		Sec
Locked Protection Off	$T_{Irp-off}$			2.7		Sec
Thermal Shutdown Temp	T _{SD}		150			°C
Thermal SHUTDOWN Hysteresis	T _{SH}			30		°C

■ MAGNETIC CHARACTERISTICS (T_A=25°C, unless otherwise specified)

(1mT=10Gauss)

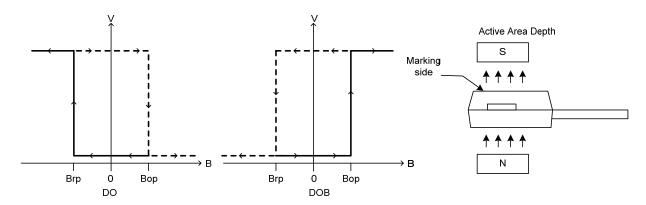
PARAMETER	SYMBOL	MIN	TYP	MAX	UNIT
Operate Point	B _{OP}	5	30	50	Gauss
Release Point	B _{RP}	-50	-30	-5	Gauss
Hysteresis	B _{HYS}		60		Gauss

■ DRIVER OUTPUT VS. MAGNETIC POLE

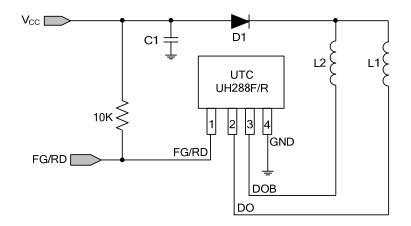
CHARACTERISTICS	TEST CONDITIONS	DO	DOB
North pole	B < Brp	High	Low
South pole	B > Bop	Low	High

Note: The magnetic pole is applied facing the branded side of the package.

CHYSTERESIS CHARACTERISTICS



■ TYPICAL APPLICATION CIRCUIT



12V brush-less DC fan

Notes: 1. C1 (Optional) is for power stabilization, Recommended E-Cap 1uF/50V 2. D1 (Optional) is a reverse protect diode.

UTC assumes no responsibility for equipment failures that result from using products at values that exceed, even momentarily, rated values (such as maximum ratings, operating condition ranges, or other parameters) listed in products specifications of any and all UTC products described or contained herein. UTC products are not designed for use in life support appliances, devices or systems where malfunction of these products can be reasonably expected to result in personal injury. Reproduction in whole or in part is prohibited without the prior written consent of the copyright owner. The information presented in this document does not form part of any quotation or contract, is believed to be accurate and reliable and may be changed without notice.